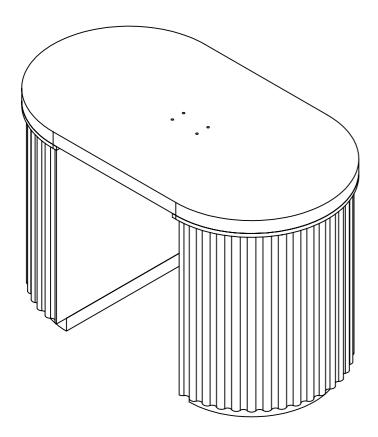
comfortel

crema double table

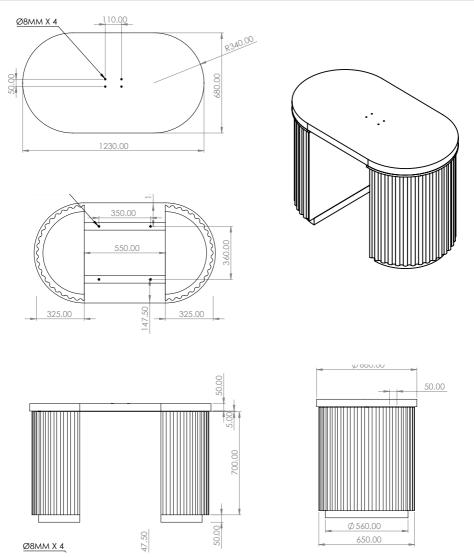


IMPORTANT PLEASE READ THESE SAFETY INSTRUCTIONS

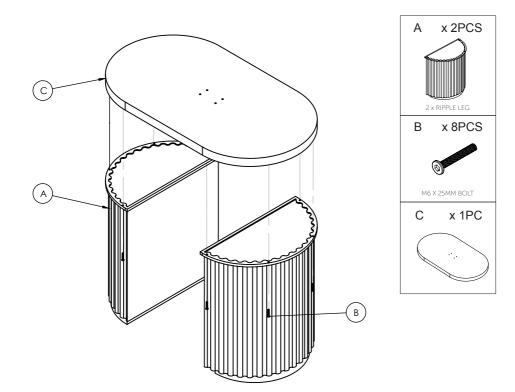
GENERAL SAFETY

- 1. Read carefully and keep these instructions in a safe place.
- 2. Use this product only for its intended function and do not use attachments not recommended by the manufacturer.
- 3. Do not use outdoors.

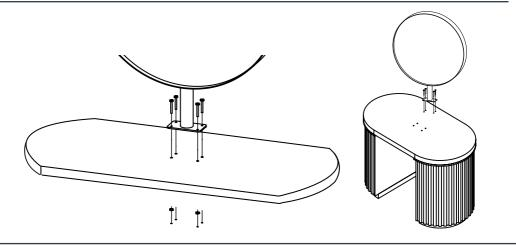
GET STARTED



comfortel



MIRROR ASSEMBLY. MIRROR SOLD SEPARATELY.



CLEANING + CARE

Cleaning

- To avoid scratching, Wipe with a damp (never soaking wet) cloth.
- Dry the surfaces thoroughly afterwards.
- Both wood and veneer can be damaged by liquids, so if you spill anything on it, be sure to wipe it dry immediately.
- If you need to remove any stains, go gently use mild soap and warm water. Never use abrasive cloths or cleaners stated below.

Do not use:

- hydrocarbons including alcohol
- acetone (unless stated acetone proof eg Manicure Tables)
- furniture polishes
- bleach
- steel wool
- solvent based or abrasive cleaning agents
- sun damage

Maintenance

A periodic inspection of all components and fasteners should be made to ensure that your furniture is structurally intact and functioning properly.



PRODUCT CODE

#8165.02 CREMA DOUBLE TABLE #8165 RIPPLE LEG

©Comfortel Furniture. All rights are reserved. No part of this document may be photocopied, reproduced or translated to another language without written consent of Comfortel Furniture Ply Ltd.

help.comfortel.com.au

The information contained in this document is subject to change without notice and should not be construed as a commitment by Comfortel Furniture Pty Ltd.

Comfortel Furniture Pty Ltd. assumes no responsibility for any errors that may appear in this document nor does it make expressed or implied warranty of any kind with regard to this material, including, but not limited to, the implied warranties of merchantability and fitness for a particular purpose.

Comfortel Furniture Pty Ltd. shall not be liable for incidental or consequential damages in connection with or arising out of the use of this document and the program material.

PLEASE RETAIN THIS INFORMATION FOR FUTURE REFERENCE



PURCHASE DATE

INVOICE NUMBER

NOTE YOUR PURCHASE DATE & INVOICE NUMBER FOR FUTURE REFERENCE